

Austral Ecology (2019) ••, ••-••

# Seed germination and seedling establishment of an invasive tropical tree species under different climate change scenarios

# HEDWIG SELMA EUGENIA TIETZE,<sup>1,2</sup> JASMIN JOSHI,<sup>2,4,5</sup> FRANCISCO IGNACIO PUGNAIRE<sup>3</sup> AND MICHELE DE SÁ DECHOUM<sup>\*1,6</sup>

<sup>1</sup>Programa de pós-graduação em Ecologia, Universidade Federal de Santa Catarina, Campus Universitário s/n – Córrego Grande, Florianópolis, SC, 88040-900, Brazil (Email: mdechoum@ gmail.com); <sup>2</sup>Biodiversity Research/Systematic Botany, Institute of Biochemistry and Biology, University of Potsdam, Potsdam, Germany; <sup>3</sup>Estación Experimental de Zonas Áridas, Consejo Superior de Investigaciones Científicas (EEZA-CSIC), Almería, Spain; <sup>4</sup>Berlin-Brandenburg Institute of Advanced Biodiversity Research (BBIB), Berlin, Germany; <sup>5</sup>Institute for Landscape and Open Space, Hochschule für Technik HSR Rapperswil, Rapperswil, Switzerland; and <sup>6</sup>Departamento de Ecologia e Zoologia, Centro de Ciências Biológicas, Universidade Federal de Santa Catarina, Florianópolis, SC, 88040-900, Brazil

Abstract Increasing air temperature and atmospheric  $CO_2$  levels may affect the distribution of invasive species. Whereas there is wide knowledge on the effect of global change on temperate species, responses of tropical invasive species to these two global change drivers are largely unknown. We conducted a greenhouse experiment on *Terminalia catappa* L. (Combretaceae), an invasive tree species on Brazilian coastal areas, to evaluate the effects of increased air temperature and  $CO_2$  concentration on seed germination and seedling growth on the island of Santa Catarina (Florianópolis, Brazil). Seeds of the invasive tree were subjected to two temperature levels (ambient and +1.6 °C) and two  $CO_2$  levels (ambient and  $\sim 650$  ppmv) with a factorial design. Increased temperature enhanced germination rate and shortened germination time of *T. catappa* seeds. It also increased plant height, number of leaves and above-ground biomass. By contrast, increased atmospheric  $CO_2$  concentration had no significant effects, and the interaction between temperature and  $CO_2$  concentration did not affect any of the measured traits. *Terminalia catappa* adapts to a relatively broad range of environmental conditions, being able to tolerate cooler temperatures in its invasive range. As *T. catappa* is native to tropical areas, global warming might favour its establishment along the coast of subtropical South America, while increased  $CO_2$  levels seem not to have significant effects on seed germination or seedling growth.

Key words:  $CO_2$  concentration, coastal dunes, establishment, invasive plant, plant invasion, temperature, *Terminalia catappa*.

# **INTRODUCTION**

Climate change and biological invasions are expected to strongly affect biodiversity and ecosystem services worldwide (Schröter et al. 2005; Cardinale et al. 2012). Changes in climate may decrease ecosystem resistance to invasive species and enhance population growth of non-native species through several mechanisms. For instance, environmental changes can facilitate the spread of non-native species if native species are less competitive in terms of resource acquisition or ability to cope with biotic or abiotic stress factors (Qaderi et al. 2013; Manea et al. 2016). Although it is important to consider biological invasions in the light of climate change (Hellmann et al. 2008; Walther et al. 2009; Bradley et al. 2010), manipulative experiments have only occasionally addressed synergies among global change drivers (but see Jia

© 2019 Ecological Society of Australia

*et al.* 2016; Johnson & Hartley 2018). This may be especially the case of invasive species from tropical regions introduced to subtropical and temperate regions (Walther *et al.* 2009; Sheppard & Stanley 2014). Not surprisingly, our knowledge on invasion risk of tropical areas by alien tropical invaders is still scarce (Ackerman *et al.* 2017).

Several reports addressed the impact of increasing atmospheric CO<sub>2</sub> on the performance of invasive plant species compared with their native neighbours. Most of them reported an increase in biomass (Dukes 2002; Hättenschwiler & Körner 2003; Song et al. 2009) and height (Smith et al. 2000) of invasive species in the introduced range in response to higher CO<sub>2</sub> concentrations. The invasive species analysed included diverse growth forms ranging from annual grasses (Smith et al. 2000; Nagel et al. 2004) to shrubs (Hättenschwiler & Körner 2003; Belote et al. 2004), forbs (Dukes 2002) and perennial vines (Song et al. 2009). Evidence suggests that invasive plant species would overall benefit from higher atmospheric  $CO_2$  levels (Bradley *et al.* 2010; Loveys *et al.* 2010), perhaps because of higher efficiency in gas exchange (Anderson & Cipollini 2013; de Faria *et al.* 2018).

Most expectations about the effect of increasing temperature on plant invaders are based on habitatsuitability models (Kriticos et al. 2003; Bradley et al. 2010; Qin et al. 2016; Bellard et al. 2018; Hannah et al. 2019). In an extensive revision on the effects of climate change on the potential spread of invasive, non-native species Bellard et al. (2018) reported that predictions for plants are scale-dependent. Whereas the range of invasive plants are more often predicted to decrease than to increase at large, continental scales the opposite is expected at regional or local scales (Bellard et al. 2018). In the lack of field manipulations, greenhouse experiments have shown that warming enhances seed germination and seedling growth of different invasive species (Wang et al. 2011; Hou et al. 2014; Skálová et al. 2015), although there are reports of negative impacts of global warming on germination and seedling establishment in temperate regions (e.g. Footitt et al. 2018). The impacts of global warming on seed and seedling responses have been relatively little addressed (Parmesan & Hanley 2015) despite being critical phases in which plants often suffer high mortality rates. These two critical, early life-history stages constitute the first hurdles of invasion success (Dechoum et al. 2015; Hirsch et al. 2016) in a complex process subject to multiple influences (Zenni et al. 2017).

Some reports have shown that elevated CO<sub>2</sub> levels enhance the effects of higher temperatures, increasing plant growth and biomass (e.g. Qaderi et al. 2013; de Faria et al. 2018), but evidence is scant and suggests that it may not be always the case (e.g. Hely & Roxburgh 2005). For instance, Sheppard and Stanley (2014) simulated current conditions and conditions projected for the end of the century using environmental chambers under two temperature (23.7 and 26 °C) and two CO<sub>2</sub> (450 and 900 ppmv) regimes, assessing the effects for seedling growth of three woody invasive species in New Zealand. They reported a significant interaction between increased temperature and doubled CO<sub>2</sub> level only for the relative growth rate of one of the species, without effects on the other two species or on other traits. As a matter of fact, although non-native plants of tropical and subtropical origins introduced to colder regions are expected to increase in population number and size and spread farther with climate change (Sheppard & Stanley 2014), evidence shows that the success of these invasions are species- and context-dependent (Walther et al. 2009).

Coastal sand dunes are the most frequently invaded habitats in Europe (Chytrý *et al.* 2008), and highly susceptible to invasions worldwide (Campos et al. 2004; Defeo et al. 2009; Carboni et al. 2010; Barbosa et al. 2017) since they experience frequent disturbance and strong environmental stress (Castillo & Moreno-Casasola 1996; Davis et al. 2000). Island coastal communities are threatened by changes in climate (Harley et al. 2006) but, overall, by extreme weather events (Burgiel & Muir 2010) which remove large amounts of standing plant biomass and decrease the resistance of native communities to the establishment of invaders by decreasing the competitive ability of native species (Diez et al. 2012). In addition, urbanisation processes and tourism expansion over coastal areas facilitate the introduction of non-native species, mostly ornamental plants (Alston & Richardson 2006).

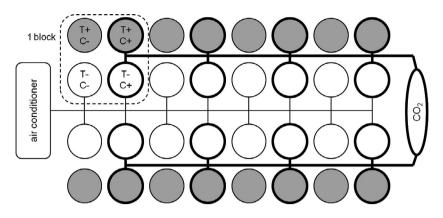
One expanding non-native species in coastal ecosystems is *Terminalia catappa* L. (Combretaceae), a tree species native to tropical regions in the Malaysian Peninsula, Southeast Asia and the Andaman Islands (CABI 2019). This species is invasive in coastal ecosystems in Brazil, with Florianópolis (Santa Catarina Island, Brazil) being so far the southernmost point of occurrence (I3N Brazil 2017). The climate in Florianopolis is subtropical (Cfa in the Köppen-Geiger classification), therefore different in temperature and precipitation from the native range of *T. catappa* (Am and Af in the Köppen-Geiger classification).

Assessing the effects of increased CO<sub>2</sub> levels on different life cycle stages is important to better understand its effects on plant performance in natural ecosystems. With this purpose, we carried out a greenhouse experiment to assess the synergistic effects of increased air temperature and CO<sub>2</sub> concentration on seed germination and seedling growth of the invasive tree species Terminalia catappa. Considering differences in temperature between the native range (tropical climate) of T. catappa and southern Brazil (subtropical climate), and the potential effects of elevated CO<sub>2</sub> on plant growth, we hypothesised that (i) warming, as a single factor, would enhance the germination rate of T. catappa seeds; (ii) T. catappa seedlings would show higher growth rates under increased levels of atmospheric CO<sub>2</sub>. Finally, we expected (iii) a synergistic effect between temperature and  $CO_2$  increases that would enhance T. catappa germination and seedling growth.

# **METHODS**

#### Invasion by Terminalia catappa

The regional climate in Florianopolis is Cfa type – humid subtropical climate according to the Köppen–Geiger classification. The mean temperature ranges from 26  $^{\circ}$ C in summer to 16  $^{\circ}$ C in winter, with an annual mean of 20  $^{\circ}$ C (EMBRAPA 2017). Rainfall is well distributed



**Fig. 1.** Experimental design of the greenhouse experiment. We used 32 chambers (1 chamber = 1 tray with 6 *T. catappa* seeds) for 13 weeks combining increased air temperature (grey circles) and increased  $CO_2$  level (clear circles). This resulted in 8 blocks comprising four treatments: T - C - (control, ambient temperature and  $CO_2$  concentration); T - C + (ambient temperature and increased  $CO_2$  concentration); T + C - (increased temperature and ambient  $CO_2$  concentration); and T + C + (increased temperature and  $CO_2$  concentration).

throughout the year, but higher in summer months, with an annual average of 1500 mm (EMBRAPA 2017).

The spread of *T. catappa* on coastal scrub (named *rest-inga* in Portuguese) has been documented in Florianopolis since 2009, with a significant increase in distribution between 2011 and 2013 (Plucênio *et al.* 2013). As seeds germinate and seedlings and juveniles grow in natural areas, some of them reaching the reproductive stage, the species is in the naturalisation phase of the invasion process (Richardson *et al.* 2000).

#### **Experimental design**

The experiment was carried out in a greenhouse at the Federal University of Santa Catarina (Florianópolis, southern Brazil) for 13 weeks between February and May 2016. We assessed the effects of increased air temperature and CO<sub>2</sub> concentration on seed germination and seedling growth of T. catappa in a greenhouse experiment with a factorial design. We established two levels for each of the two factors; increased (T+) and ambient temperature (T-); and increased (C+) and ambient  $CO_2$  (C-). Therefore, we applied four treatments: control (T - C-), increased air temperature and ambient  $CO_2$  concentration (T + C-), ambient air temperature and increased CO<sub>2</sub> concentration  $(T - C^+)$ , and increased air temperature and increased  $CO_2$  concentration (T + C+). Our target was to increase temperature, on average, by 1.6 °C and CO<sub>2</sub> to 600-700 ppmv, as is expected for year 2100 (IPCC 2013; Magrin et al. 2014).

The experiment consisted of eight blocks, each including one replicate of each treatment (Fig. 1). Each experimental unit consisted of a plastic tray  $(30 \times 45 \text{ cm})$ placed inside an acrylic chamber (AC; Fig. 1) used to increase air temperature. To increase CO<sub>2</sub> concentration in chambers (C+ treatments), we sealed ACs with transparent, self-adhesive film, leaving only the tray bottom open to allow percolation of excess water. Chambers in CO<sub>2</sub> control treatments (C-) were also sealed to avoid experimental artifacts. As ACs increased air temperature in all experimental units, we had to cool down half the ACs to achieve ambient temperature in the 'control' treatments (T–). For this purpose, an air conditioning system was set up using a split air conditioner, and PVC tubes isolated with thermal blankets to cool off half the chambers. The other half were supplied with ambient air from outside the greenhouse through a piping system connected to a forced ventilation device.

 $CO_2$  concentration was maintained in C+ treatments at ~600–700 ppmv (Table 1) using gas cylinders. An infrared sensor (LI–COR Biosciences, Lincoln, NE, USA) connected to the tank controlled the amount of gas released. Each experimental chamber was an independent, closed system with an entrance of fresh air (cooled or not), and half of them had an additional entrance for  $CO_2$ -enriched air (Appendix 1).

Fruits of *T. catappa* were collected from 20 different trees in *restinga* in Florianopolis at the end of autumn/early winter 2015 (June–August) and kept at 6  $^{\circ}$ C until the beginning of the experiment. The endocarp was removed to improve germination (Sanches 2009). Seeds were then

**Table 1.** Mean ( $\pm$ SD) of air temperature and CO<sub>2</sub> concentration in four treatments: T + C+ (increased temperature and CO<sub>2</sub> concentration), T + C- (increased temperature and ambient CO<sub>2</sub> concentration), T - C+ (ambient temperature and increased CO<sub>2</sub> concentration) and T - C- (control, ambient conditions)

Variable	Level	Treatment	Mean $\pm$ SD
Air temperature (°C)	T+	T + C+ T + C-	$25.4 \pm 0.53$ $25.1 \pm 0.84$
	T–	T – C+ T – C–	$23.8 \pm 1.12$ $23.5 \pm 1.09$
CO <sub>2</sub> concentration (ppmv)	C+	T + C+ T – C+	$692 \pm 36 \\ 570 \pm 54$
	C-	T + C- T - C-	$\begin{array}{c} 384\pm9\\ 360\pm8 \end{array}$

sterilised in a 75% ethanol solution for two minutes to avoid fungal infection. Six *T. catappa* seeds were sown in each tray filled with vermiculite. Trays were watered frequently (approx. every 4 days), whenever vermiculite started to dry. Trays with increased air temperature (T+) were supplied ~450 mL water and trays at ambient air temperature (T-) with ~650 mL. The difference in watering was needed to account for the dehydrating effect of cooling by air conditioning, which could not be avoided, and was based on a daily monitoring of vermiculite. As soon as drying was noticed, the trays were watered.

#### Data collection

Temperatures were recorded hourly with iButton data loggers (Maxim Integrated, San Jose, CA, USA) installed inside each chamber.  $CO_2$  concentration in the chambers was checked periodically with a portable IR sensor to maintain 600–700 ppmv in C+ treatments.

*Terminalia catappa* seed germination was recorded daily in all chambers. Seedling growth was measured weekly for a period of five weeks before the leaves were removed for analyses. All plants that germinated after the 8th week of the experiment were not considered for growth parameters but just recorded for seed germination analysis.

Plant height, number of leaves and plant mass (above and below ground) were measured and recorded for each T. catappa individual alive at the end of the experiment (n = 76). Specific leaf area (SLA) was determined by standard methods (Pérez-Harguindeguy et al. 2013). All the leaves of each seedling were removed, labelled and weighed with a precision scale. Then, each leaf was digitised with a scanner, oven-dried in paper bags at 72 °C for 48 h, and weighed. The projected areas of the scans were measured using Midebmp software (EEZA, Almería, Spain), and SLA was determined for each single leaf as a ratio between leaf area and dry mass. Mean SLA values were averaged for each seedling. The same procedure was followed in determining leaf dry matter content (LDMC). Above- and below-ground plant parts were sorted out after leaf removal, oven-dried at 72 °C for 48 h, and weighed with a precision balance to obtain dry mass. Data of seedlings per chamber were averaged prior to statistical analyses.

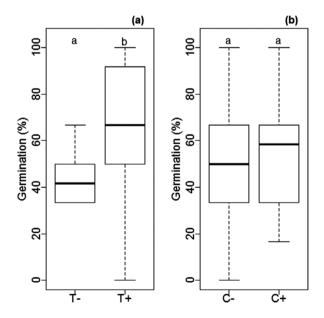
#### Statistical analyses

Records of  $CO_2$  concentration and air temperature were averaged for each chamber. The Wilcoxon test was used to compare air temperature between T+ and T- treatments, while the *t*-test was used to test for differences in  $CO_2$  concentration between C+ and C- treatments. The velocity of germination coefficient was calculated for each tray following Kader (2005). Differences between treatments regarding germination rate, velocity of germination, as well as performance estimators (plant height, number of leaves, above- and below-ground dry mass, SLA and LDMC) were analysed with linear mixed-effect models (GLMM) considering air temperature,  $CO_2$  concentration and the interaction between them as fixed factors. Blocks were considered a random factor. Seedlings without leaves were not included in the models for SLA and LDMC (n = 62). All statistical analyses were performed with the software R version 3.0.3 (R Core Team 2014), using the package 'lme4' (Bates *et al.* 2014) for the GLMMs, and 'sciplot' (Morales 2012) for the figures.

#### RESULTS

Chambers significantly increased air temperature (W = 12, P < 0.001), and T+ treatments were on average 1.6 °C warmer during the day than T- treatments (Table 1), but temperatures at night were similar. CO<sub>2</sub>-enriched chambers (C+) had ~50% higher CO<sub>2</sub> concentration on average than ambient CO<sub>2</sub> (C-) chambers (t = 13.1, d.f. = 16, P < 0.001, Table 1).

Seed germination started 11 days after sowing. A total of 105 seeds germinated during the experiment, equivalent to 55% of the total sown. In the T + C +treatment, 68.8% of seeds germinated along the course of the experiment, compared with 62.5% in T + C-, 47.9% in T - C+ and 39.6% in T - C-. Velocity of germination was 7.85 days in T + C+  $(DP = \pm 3.06)$ , 9.16 days  $(\pm 6.09)$  in T + C-, 2.81 days ( $\pm 0.45$ ) in T - C+ and 2.48 days ( $\pm 0.5$ ) in T - C-. Hence, T. catappa seeds germinated notably slower in chambers with increased temperature (Z = 2.23, P < 0.05). By contrast, neither CO<sub>2</sub> increases nor the interaction CxT had any effect on velocity of germination (Z = 0.82, P = 0.41 for CO<sub>2</sub> and Z = 0.10, P = 0.92 for CxT, respectively; AIC: 118.7, Fig. 2). All differences were therefore due to



**Fig. 2.** Boxplot of *Terminalia catappa* seed germination rate at (a) ambient temperature (T-) and increased temperature (T+); and (b) ambient (C-) and increased  $CO_2$  (C+) levels. Different letters mean significant differences in paired comparisons (T- and T+, and C- and C+).

© 2019 Ecological Society of Australia

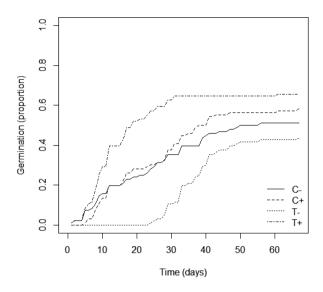


Fig. 3. Cumulative percentage of germination of *Termina-lia catappa* seeds at ambient (T-) and increased (T+) temperature, and ambient (C-) and increased (C+)  $CO_2$  levels.

temperature. In chambers with ambient temperature (T - C+ and T - C-) germination started three weeks later (Fig. 3), CO<sub>2</sub> had no effect (t = 0.33, P = 0.74) and the non-significant CxT interaction again suggest that all differences were due to temperature (t = 0.44, P = 0.66; AIC: 172.3, Fig. 3).

Temperature also affected plant growth and allocation patterns, increasing plant height, number of leaves and above-ground biomass (Table 2). It also led to a decrease in the root-to-shoot ratio, showing that plants in warmer temperature allocated less biomass to roots. Warming, however, had no effect on total biomass, SLA or LDMC (Table 2). Contrary to our expectations,  $CO_2$  concentration did not have any effect on any seedling trait measured (Table 2).

#### DISCUSSION

Increased temperature had positive effects on T. catappa seed germination and seedling growth, while increased CO<sub>2</sub> concentration had no effect. Therefore, our first hypothesis was supported, but not our two other hypotheses regarding the effect of CO2 on seedling growth and the combined effect of temperature and CO<sub>2</sub> on seed germination and seedling growth. Our results showed that even a small rise in daytime temperature (1.6 °C) was enough to enhance the germination rate of T. catappa seeds. Pearson et al. (2002) reported that some tropical pioneer species, especially those with larger seeds, had increased germination rates with increasing temperature most likely due to its effects on seed coat permeability (Baskin & Baskin 1998). But temperature is also one of the main factors regulating seed physiology, influencing many metabolic processes relevant to seed dormancy and germination (Probert 2000), as well as traits relevant to plant establishment and performance (Walck et al. 2011).

Contrary to our expectations, *T. catappa* seedlings did not respond to increased  $CO_2$  levels in terms of growth (height, biomass, number of leaves) or functional traits (root/shoot, SLA, LDMC). These results are not surprising, as similar outcomes have been reported elsewhere (Tooth & Leishman 2014; Manea *et al.* 2016). However, controversial results and predictions have been published showing a better performance of invasive species than of native species in elevated  $CO_2$  conditions (Raizada *et al.* 2009; Bradley *et al.* 2010; Liu *et al.* 2017), indicating an increase in the spread of invasive plant species.

The lack of response by *T. catappa* to higher  $CO_2$  levels could be due to the short-term focus of our experimental design, which may not have been maintained long enough. Norby *et al.* (1992) found that

**Table 2.** Morphological and functional traits (mean  $\pm$  SD) of *T. catappa* seedlings in the four treatments: T + C+ (increased temperature and CO<sub>2</sub>), T + C- (increased temperature and ambient CO<sub>2</sub>), T - C+ (ambient temperature and increased CO<sub>2</sub>) and T - C- (control, ambient conditions). *P* values (T for the effect of temperature, CO<sub>2</sub> for the effect of CO<sub>2</sub> concentration and T × CO<sub>2</sub> for the effect of the interaction between factors) and Akaike's Information Criterion (AIC) of the GLMMs are also presented. Units for height is cm, for biomass is g, for SLA m<sup>2</sup> kg<sup>-1</sup>, and for LDMC mg g<sup>-1</sup>. Significant *P* values are in bold

Treatment	Height	Number of leaves	Total biomass	Total above- ground biomass	Root-to-shoot ratio	SLA	LDMC
T + C+	$16.0\pm5.7$	$2.5 \pm 1.3$	$0.61\pm0.24$	$0.49\pm0.18$	$0.29\pm0.06$	$32.1\pm0.86$	$197\pm99$
T + C-	$17.3\pm3.9$	$2.8\pm1.3$	$0.59\pm0.27$	$0.51\pm0.20$	$0.25\pm0.06$	$34.7\pm1.01$	$203\pm97$
T - C+	$10.4\pm3.0$	$1.2 \pm 1.2$	$0.49\pm0.10$	$0.39\pm0.07$	$0.32\pm0.05$	$30.5\pm1.28$	$235 \pm 187$
T – C–	$8.8\pm3.2$	$1.0\pm0.9$	$0.45\pm0.16$	$0.37\pm0.10$	$0.32\pm0.06$	$27.8\pm1.47$	$175\pm87$
Statistics							
$P(\mathbf{T})$	<0.001	<0.01	0.07	<0.05	<0.01	0.23	0.46
$P(CO_2)$	0.29	0.67	0.54	0.55	0.95	0.60	0.27
$P(T \times CO_2)$	0.22	0.55	0.64	0.40	0.09	0.43	0.31
AIC	458.2	249.8	17.5	60.9	161	773.2	734

© 2019 Ecological Society of Australia

growth efficiency (above-ground mass per unit leaf area) increased only after two years of  $CO_2$  enrichment. Similarly, Hättenschwiler and Körner (2003) reported that increased  $CO_2$  levels enhanced biomass production after three growing seasons in *Prunus laurocerasus*, an invasive shrub in temperate forests. In addition, increased water use efficiency is one potential benefit of elevated  $CO_2$  (Allen *et al.* 2011; Cheng *et al.* 2017). However, this potential benefit was largely counteracted by our watering regime, one possible reason for the lack of response to higher  $CO_2$ levels.

The combined effect of increased temperature and increased CO2 on invaders has been scantly addressed in the scientific literature. Evidence is not strong enough to draw consistent conclusions. It has been shown, however, that both drivers combined weaken the positive effect of single factors on invasive herb species, as experimental warming may counteract any positive impacts of increased CO2 alone (Williams et al. 2007; Van de Velde et al. 2015). However, Liu et al. (2017) reported that elevated temperature and CO<sub>2</sub> enrichment increased the performance of invasive alien plant species more strongly than that of native species. In other experiments, the combined effects of increased temperature and high CO<sub>2</sub> provided inconsistent results, suggesting that it is highly species-specific and context-dependent (Bradley et al. 2010; Huang 2016).

Terminalia catappa seedlings showed high phenotypic variability expressed through functional traits in response to temperature increase. This suggests a high tolerance range to temperature variation especially during early developmental stages when plants are most vulnerable. However, it is not clear how adult individuals of T. catappa will respond to these environmental changes and whether this variability is adaptive, resulting in greater fitness. As there are no native congeners to the invasive T. catappa in the studied ecosystem, we were not able to test whether T. catappa has a higher level of variability/plasticity than related native species. It is worth mentioning, though, that most studies addressing plasticity focused on species responses to resource availability and light (e.g. Funk 2008; Davidson et al. 2011; Godoy et al. 2011; Palacio-López & Gianoli 2011), while temperature has been somehow neglected in this context, which makes it difficult to place our results in a broader context.

In conclusion, our data show that the establishment of the invasive tree species, *Terminalia catappa*, will probably be favored in coastal scrub in southern Brazil, since seed germination and seedling growth were enhanced in conditions of increased air temperature. *Terminalia catappa* is able to adapt to a relatively broad range of environmental conditions, tolerating cooler temperatures in the invasive range. With ongoing global warming trends, *T. catappa* might establish and spread to new areas. Thus, it is critical to identify areas susceptible to invasion, with particular attention to protected areas, and adopt appropriate prevention and control actions before invasions are consolidated. In addition, local regulations should be enforced to prevent the use of the species for ornamental purposes both in private and public properties. Actions must include the species control or eradication whenever possible on coastal areas to reduce propagule arrival on sites relevant for the conservation of biodiversity.

# **ACKNOWLEDGEMENTS**

We thank Dr. Paulo Horta, Dr. Karla Scherer, Alexandre Schmidt and Lucas Machado for assistance in the installation and maintenance of the experimental setup, and two anonymous reviewers who provided valuable comments on an earlier draft of this manuscript. This work was supported by the Coordenação de Aperfeicoamento de Pessoal de Nível Superior/Conselho Nacional de Desenvolvimento Científico e Tecnológico (CAPES/CNPq), 'Science without Borders' Program through the project 'Plant interactions and community dynamics in tropical, seasonal systems' (grant ref. UFSC 114A-2013). HT acknowledges financial support of the University of Potsdam through the Promos scholarship of the Deutscher Akademischer Austauschdienst (DAAD). FIP was recipient of a Pesquisador Visitante Especial grant (CAPES/CNPq), and the support is gratefully acknowledged.

#### REFERENCES

- Ackerman J. D., Tremblay R. L., Rojas-Sandoval J. & Hernandez-Figueroa E. (2017) Biotic resistance in the tropics: patterns of seed plant invasions within an island. *Biol. Invasions* 19, 315–28.
- Allen L. H. Jr, Kakani V. G., Vu J. C. & Boote K. J. (2011) Elevated CO<sub>2</sub> increases water use efficiency by sustaining photosynthesis of water-limited maize and sorghum. *J. Plant Physil.* 168(16), 1909–18.
- Alston K. P. & Richardson D. M. (2006) The roles of habitat features, disturbance, and distance from putative source populations in structuring alien plant invasions at the urban/wildland interface on the Cape Peninsula, South Africa. *Biol. Cons.* **132**, 183–98.
- Anderson L. J. & Cipollini D. (2013) Gas exchange, growth, and defense responses of invasive Alliaria petiolata (Brassicaceae) and native Geum vernum (Rosaceae) to elevated atmospheric CO<sub>2</sub> and warm spring temperatures. Am. J. Bot. 100, 1544–54.
- Barbosa C., Dechoum M. S. & Castellani T. T. (2017) Population structure and growth of a non-native invasive clonal plant on coastal dunes in Southern Brazil. *Neotrop. Biol. Conserv.* 12, 214–23.

- Baskin C. C. & Baskin J. M. (1998) Seeds: Ecology, Biogeography, and Evolution of Dormancy and Germination. Academic Press, San Diego 666 pp.
- Bates D., Maechler M., Bolker B. & Walker S. (2014) lme4: Linear mixed-effects models using Eigen and S4. R package version 1.1-7. http://CRAN.R-project.org/packa ge=lme4. Accessed 16 November 2016
- Bellard C., Jeschke J. M., Leroy B. & Mace G. M. (2018) Insights from modeling studies on how climate change affects invasive alien species geography. *Ecol. Evol.* 8, 5688–700.
- Belote R. T., Weltzin J. F. & Norby R. J. (2004) Response of an understory plant community to elevated [CO<sub>2</sub>] depends on differential responses of dominant invasive species and is mediated by soil water availability. *New Phytol.* 161, 827–35.
- Bradley B. A., Blumenthal D. M., Wilcove D. S. & Ziska L. H. (2010) Predicting plant invasion in an era of global change. *Trends Ecol. Evol.* 25, 310–8.
- Burgiel S. W. & Muir A. A. (2010) Invasive species, climate change and ecosystem-based adaptation: addressing multiple drivers of global change. *Global Invasive Species Programme (GISP)* [Washington DC, USA & Nairobi, Kenya]
- CABI (2019) Invasive species compendium Terminalia cattapa Datasheet. Available at https://www.cabi.org/Isc/da tasheet/53143. Accessed on 2nd May 2019.
- Campos J. A., Herrera M., Biurrun I. & Loidi J. (2004) The role of alien plants in the natural coastal vegetation in central-northern Spain. *Biodiv. Conserv.* 13, 2275–93.
- Carboni M., Santoro R. & Acosta A. T. R. (2010) Are some communities of the coastal dune zonation more susceptible to alien plant invasion? *J. Plant Ecol.* 3, 139–47.
- Cardinale B. J., Duffy J. E., Gonzalez A. *et al.* (2012) Biodiversity loss and its impact on humanity. *Nature* **486**, 59–67.
- Castillo S. A. & Moreno-Casasola P. (1996) Coastal sand dune vegetation: An extreme case of species invasion. *J. Coast. Conserv.* 2, 13–22.
- Cheng L., Zhang L., Wang Y.-P. *et al.* (2017) Recent increases in terrestrial carbon uptake at little cost to the water cycle. *Nat. Comm.* 8, 110. https://doi.org/10.1038/s41467-017-00114-5
- Chytrý M., Maskell L. C., Pino J. *et al.* (2008) Habitat invasions by alien plants: A quantitative comparison among mediterranean, subcontinental and oceanic regions of Europe. *J. Appl. Ecol.* **45**, 448–58.
- Davidson A. M., Jennions M. & Nicotra A. B. (2011) Do invasive species show higher phenotypic plasticity than native species and if so, is it adaptive? A meta-analysis. *Ecol. Lett.* **14**, 419–31.
- Davis M. A., Grime J. P. & Thompson K. (2000) Fluctuating resources in plant communities: A general theory of invasibility. *J. Ecol.* 88, 528–34.
- Dechoum M. S., Zenni R. D., Castellani T. T., Zalba S. M. & Rejmánek M. (2015) Invasions across secondary forest successional stages: effects of local plant community, soil, litter, and herbivory on Hovenia dulcis seed germination and seedling establishment. *Plant Ecol.* **216**, 823–33.
- Defeo O., McLachlan A., Schoeman D. S. *et al.* (2009) Threats to sandy beach ecosystems: A review. *Estuar. Coast. Shelf Sci.* 81, 1–12.
- Diez J. M., D'Antonio C. M., Dukes J. S. et al. (2012) Will extreme climatic events facilitate biological invasions? *Front. Ecol. Environ.* 10, 249–57.

- Dukes J. S. (2002) Comparison of the effect of elevated CO<sub>2</sub> on an invasive species (*Centaurea solstitialis*) in monoculture and community settings. *Plant Ecol.* **160**, 225–34.
- EMBRAPA Empresa brasileira de pesquisa agropecuária (2017) Banco de dados climáticos do Brasil. https://www.c npm.embrapa.br/projetos/bdclima/balanco/resultados/sc/ 231/balanco.html. Accessed 15 March 2017
- de Faria A. P., Marabesi M. A., Gaspar M. & Franca M. G. C. (2018) The increase of current atmospheric CO<sub>2</sub> and temperature can benefit leaf gas exchanges, carbohydrate content and growth in C4 grass invaders of the Cerrado biome. *Plant Physiol. Biochem.* **127**, 608–16.
- Footitt S., Huang Z., Olcer-Footitt H., Clay H. & Finch-Savage W. E. (2018) The impact of global warming on germination and seedling emergence in *Alliaria petiolata*, a woodland species with dormancy loss dependent on low temperature. *Plant Biol.* 20, 682–90.
- Funk J. L. (2008) Differences in p 381 lasticity between invasive and native plants from a low resource environment. J. Ecol. 96, 1162–73.
- Godoy O., Valladares F. & Castro-Diez P. (2011) Multispecies comparison reveals that invasive and native plants differ in their traits but not in their plasticity. *Funct. Ecol.* 25, 1248– 59.
- Hannah L., Aguilar G. & Blanchon D. (2019) Spatial distribution of the Mexican Daisy, *Erigeron karvinskianus*, in New Zealand under Climate Change. *Climate* 7 https:// doi.org/10.3390/cli7020024
- Harley C. D. G., Hughes A. R., Hultgren K. M. et al. (2006) The impacts of climate change in costal marine systems. *Ecol. Lett.* 8, 228–41.
- Hättenschwiler S. & Körner C. (2003) Does elevated CO<sub>2</sub> facilitate naturalization of the non indigenous *Prunus laurocerasus* in Swiss temperate forests? *Funct. Ecol.* 17, 778–85.
- Hellmann J. J., Byers J. E., Bierwagen B. G. & Dukes J. S. (2008) Five potential consequences of climate change for invasive species. *Conserv. Biol.* 22, 534–43.
- Hely S. E. L. & Roxburgh S. H. (2005) The interactive effects of elevated CO<sub>2</sub>, temperature and initial size on growth and competition between a native C3 and an invasive C3 grass. *Plant Ecol.* **177**, 85–98.
- Hirsch H., Hensen I., Wesche K. *et al.* (2016) Non-native populations of an invasive tree outperform their native conspecifics. *AoB Plant* **8**, plw071.
- Hou Q. Q., Chen B. M., Peng S. L. & Chen L. Y. (2014) Effects of extreme temperature on seedling establishment of nonnative invasive plants. *Biol. Invasions* **16**, 2049–61.
- Huang G.. (2016) Differential response to climate change among populations for woody plant species: An ecological and physiological approach. PhD thesis, Western Sydney University [Australia]
- I3N Brazil (2017) National database on invasive alien species I3N Brasil. http://i3n.institutohorus.org.br. Accessed 01 February 2017
- IPCC (2013) Climate Change 2013: The Physical Science Basis. Contribution of Working Group I to the Fifth Assessment Report of the Intergovernmental Panel on Climate Change. In: T.F. Stocker, D. Qin, G.-K. Plattner, M. Tignor, S.K. Allen et al. (eds). Cambridge University Press, Cambridge, UK & New York, USA. 1585 pp.
- Jia J. J., Dai Z. C., Li F. & Liu Y. J. (2016) How will global environmental changes affect the growth of alien plants? *Front. Plant Sci.* 7, 1623.

- Johnson S. N. & Hartley S. E. (2018) Elevated carbon dioxide and warming impact silicon and phenolic-based defences differently in native and exotic grasses. *Glob. Change Biol.* 24, 3886–96.
- Kader M. A. (2005) A comparison of seed germination and calculation formulae and the associated interpretation of resulting data. *J. Proc. R Soc. New South Wales* 138, 65–75.
- Kriticos D. L., Sutherst R. W., Brown J. R., Adkins S. W. & Maywald G. F. (2003) Climate change and the potential distribution of an invasive alien plant: Acacia nilotica ssp. indica in Australia. J. Appl. Ecol. 40, 111–24.
- Liu Y. J., Oduor A. M. O., Zhang Z. et al. (2017) Do invasive alien plants benefit more from global environmental change than native plants? *Global Change Biol.* 23, 3363– 70.
- Loveys B. R., Egerton J. J. G., Bruhn D. & Ball M. C. (2010) Disturbance is required for CO<sub>2</sub>-dependent promotion of woody plant growth in grasslands. *Funct. Plant Biol.* 37, 555–65.
- Magrin G. O., Marengo J. A., Boulanger J.-P. et al. (2014) Central and South America. [27] In: Climate Change 2014: Impacts, Adaptation, and Vulnerability. Part B: Regional Aspects. Contribution of Working Group II to the Fifth Assessment Report of the Intergovernmental Panel on Climate Change (eds V. R. Barros, C. B. Field, D. L. Dokken, M. D. Mastrandrea & K. L. Mach et al.) pp. 1499–566. Cambridge University Press, Cambridge, USA. 1585 pp.
- Manea A., Sloane D. R. & Leishman M. R. (2016) Reductions in native grass biomass associated with drought facilitates the invasion of an exotic grass into a model grassland system. *Oecologia* 181, 175–83.
- Morales M. (2012) sciplot: Scientific 431 graphic functions for factorial designs. R package version 1.1-0. http://CRAN.Rprojct.org/package=sciplot. Accessed 20 April 2017
- Nagel J. M., Huxman T. E., Griffin K. L. & Smith S. D. (2004) CO<sub>2</sub> enrichment reduces the energetic cost of biomass construction in an invasive desert grass. *Ecology* 85, 100–6.
- Norby R. J., Gunderson C. A., Wullschleger S. D., O'Neill E. G. & McCracken M. K. (1992) Productivity and compensatory response of yellow poplar trees in elevated CO<sub>2</sub>. Nature 357, 322–4.
- Palacio-López K. & Gianoli E. (2011) Invasive plants do not display greater phenotypic plasticity than their native or non-invasive counterparts: A meta-analysis. *Oikos* 120, 1393–401.
- Parmesan C. & Hanley M. E. (2015) Plants and climate change: complexities and surprises. Ann. Bot. 116, 849–64.
- Pearson T. R. H., Burslem D. F. R. P., Mullins S. E. & Dalling J. W. (2002) Germination ecology of neotropical pioneers: Interacting effects of environmental conditions and seed size. *Ecology* 83, 2798–807.
- Pérez-Harguindeguy N., Diaz S., Garnier E. *et al.* (2013) New handbook for standardized measurement of plant functional traits worldwide. *Aust. J. Bot.* **61**, 167–234.
- Plucênio R., Dechoum M. S. & Castellani T. T. (2013) Invasão Biológica em Restinga: O Estudo de caso de *Terminalia catappa* L. (Combretaceae). *Biodiversidade Brasileira* 3(2), 118–36.
- Probert R. J. (2000). The role of temperature in the regulation of seed dormancy and germination. [32] In: Seeds – The Ecology of Regeneration in Plant Communities, 2nd edn (ed M. Fenner) pp. 261–92. CABI Publishing, Oxon, UK, 410pp.

- Qaderi M. M., Lynch A. L., Godin V. J. & Reid D. M. (2013) Single and interactive effects of temperature, carbon dioxide and watering regime on invasive weed black knapweed (*Centaurea nigra*). *Ecosciences* 20, 328–38.
- Qin Z., Zhang J. E., DiTommaso A., Wang R. L. & Liang K. M. (2016) Predicting the potential distribution of Lantana camara L. under RCP scenarios using ISI-MIP models. *Clim. Chang* 134, 193–208.
- R Core Team (2014) R: A Language and Environment for Statistical Computing. R Foundation for Statistical Computing, Vienna http://www.R-project.org/
- Raizada P., Singh A. & Raghubanshi A. S. (2009) Comparative response of seedlings of selected native dry tropical and alien invasive species to CO<sub>2</sub> enrichment. *J. Plant Ecol.* 2 (2), 69–75.
- Richardson D. M., Pysek P., Rejmánek M., Barbour M. G., Panetta F. D. & West C. J. (2000) Naturalization and invasion of alien plants: concepts and definitions. *Divers. Distrib.* 6, 93–107.
- Sanches J. H. (2009) Potencial invasor do chapéu-de-sol (Terminalia catappa L.) em área de restinga. Master thesis, University of São Paulo [Brazil].
- Schröter D., Cramer W., Leemans R. *et al.* (2005) Ecosystem service supply and vulnerability to global change in Europe. *Science* **310**, 1333–7.
- Sheppard C. S. & Stanley M. C. (2014) Does elevated temperature and doubled CO<sub>2</sub> increase growth of three potentially invasive plants? *Invasive Plant Sci. Manag.* 7, 237–46.
- Skálová H., Moravcová L., Dixon A. F. G., Kindlmann P. & Pysek P. (2015) Effect of temperature and nutrients on the growth and development of seedlings of an invasive plant. *AoB Plant* 7, plv074.
- Smith S. D., Huxman T. E., Zitzer S. F. *et al.* (2000) Elevated CO<sub>2</sub> increases productivity and invasive species success in an arid ecosystem. *Nature* 408, 79–82.
- Song L. Y., Wu J., Li C., Li F. et al. (2009) Different responses of invasive and native species to elevated CO<sub>2</sub> concentration. Acta Oecol. 35, 128–35.
- Tooth I. M. & Leishman M. (2014) Elevated carbon dioxide and fire reduce biomass of native grass species when grown in competition with invasive exotic grasses in a savanna experimental system. *Biol. Invasions* 16, 257–68.
- Van de Velde H., Bonte D., Abdelgawad H., Asard H. & Nijs I. (2015) Combined elevated CO2 and climate warming induces effects of drought in *Lolium perenne* and *Plantago lanceolata. Plant Ecol.* 216, 1047–59.
- Walck J. L., Hidayati S. N., Dixon K. W., Thompson K. & Poschlod P. (2011) Climate change and plant regeneration from seed. *Glob. Change Biol.* 17, 2145–61.
- Walther G.-R., Roques A., Hulme P. E. et al. (2009) Alien species in a warmer world: Risks and opportunities. *Trends Ecol. Evol.* 24, 686–93.
- Wang R. L., Zeng R. S., Peng S. L. et al. (2011) Elevated temperature may accelerate invasive expansion of the liana plant *Ipomoea cairica*. Weed Res. 51, 574–80.
- Williams A. L., Wills K. E., Janes J. K. et al. (2007) Warming free-air CO2 enrichment alter demographics in four cooccurring grassland species. New Phytol. 176, 365–74.
- Zenni R. D., Dickie I. A., Wingfield M. J. et al. (2017) Evolutionary dynamics of tree invasions: Complementing the unified framework for biological invasions. AoB Plant 9, plw085.

# **APPENDIX 1**



Picture of the experiment in the greenhouse, testing the effect of increases in temperature and CO2 concentration on *Terminalia catappa* seed and seedling. Experimental units (closed chambers with trays filled with vermiculite) were supplied with ambient air and/or CO2-enriched air (pipes in the middle of the bench), cooled air for ambient temperature provided by an air conditioner (silver isolated tubes) and with an output for air (yellow and orange tubes). *Terminalia catappa* seeds were sown in the 32 closed chambers and seedlings were harvested after a growth period of 6 weeks.